# **RGS-9244GP Series**

▶ Industrial 28-port rack mount managed Gigabit Ethernet switch with 24x10/100/1000Base-T(X) and 4x100/1000Base-X, SFP socket

### **Features**

- Support Q-Ring (recovery time < 30ms) and MSTP(RSTP/STP compatible) for</li> Ethernet Redundancy
- 0-Chain allow multiple redundant network rings
- Support standard IEC 62439–2 MRP\*NOTE (Media Redundancy Protocol) function
- Support IPV6 new internet protocol version
- Support Modbus TCP protocol
- Support IEEE 802.3az Energy-Efficient Ethernet technology
- Provided HTTPS/SSH protocol to enhance network security
- Support SMTP client and NTP server
- Support IP-based bandwidth management
- Support application-based QoS management
- Support Device Binding security function
- Support DOS/DDOS auto prevention
- IGMP v2/v3 (IGMP snooping support) for filtering multicast traffic
- Support SNMP v1/v2c/v3 & RMON & 802.1Q VLAN Network Management
- Support ACL and 802.1x User Authentication for security
- Support 10K Bytes Jumbo Frame
- SFP socket support DDM function
- Multiple notification for warning of unexpected event
- Web-based ,Telnet, Console (CLI), and Windows utility (**Open-Vision**) configuration
- Support LLDP Protocol
- Support **DBU-01** backup unit device to quickly backup/restore configuration
- 19 inches rack mountable design


















#### Introduction

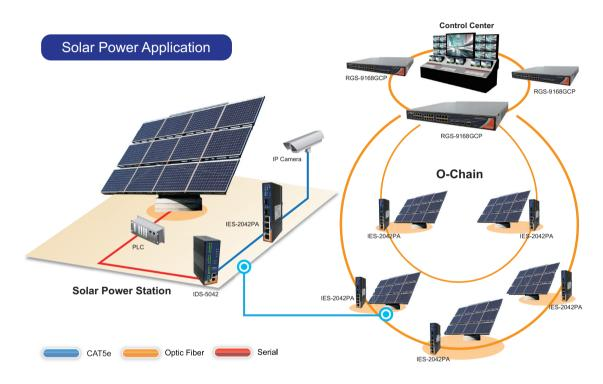
RGS-9244GP series are Gigabit managed redundant ring Ethernet switch with 24x10/100/1000Base-T(X) ports and 4x100/1000Base-X SFP ports. These switches support Ethernet Redundancy protocol, **O-Ring** (recovery time < 30ms) and MSTP (RSTP/STP compatible) can protect your mission-critical applications from network interruptions or temporary malfunctions with its fast recovery technology. And RGS-9244GP series support wide operating temperature from -40°C to 75°C. RGS-9244GP series can also be managed centralized and convenient by Open-Vision, as well as the Web-based interface, Telnet and console (CLI) configuration. Therefore, the switch is one of the most reliable choice for highly-managed and Fiber Ethernet application.

- **O-Ring**: O-Ring is ORing's proprietary redundant ring technology, with recovery time of less 30 milliseconds and up to 250 nodes. The O-Ring redundant ring technology can protect mission-critical application from network interruptions or temporary malfunction with its fast recover technology.
- **0-Chain :** O-Chain is the revolutionary network redundancy technology that provides the add-on network redundancy topology for any backbone network, O-Chain allows multiple redundant network rings of different redundancy protocols to join and function together as a larger and more robust compound network topology. O-Chain providing ease-of-use while maximizing fault-recovery swiftness, flexibility, compatibility, and cost-effectiveness in one set of network redundancy topology.
- MRP\*NOTE: Media Redundancy Protocol (MRP) is a data network protocol standardized by the IEC 62439-2. It allows rings of Ethernet switches to overcome any single failure with recovery time much faster than achievable with Spanning Tree Protocol.

\*NOTE: This function is available by request only

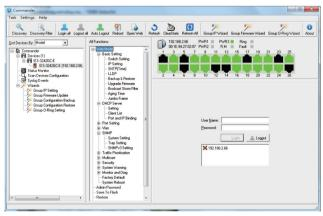


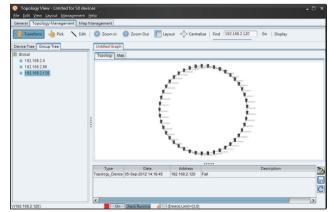
- Application-Based QoS: The switch also support application-based QoS. Application-based QoS can set highest priority for data stream according to TCP/UDP port number.
- **Device Binding Function :** ORing special Device Binding function can only permit allowed IP address with MAC address to access the network. Hacker cannot access the IP surveillance network without permission. It can avoid hacker from stealing video privacy data and attacking IP camera, NVR and controllers.
- Advanced DOS/DDOS Auto Prevention: The switch also provided advanced DOS/DDOS auto prevention. If there is any IP flow become big in short
  time, the switch will lock the source IP address for certain time to prevent the attack. It's hardware based prevention so it can prevent DOS/DDOS attack
  immediately and completely.
- **Modbus TCP**: This is a Modbus variant used for communications over TCP/IP networks.
- **IEEE 802.3az Energy-Efficient Ethernet :** This is a set of enhancements to the twisted-pair and backplane Ethernet family of networking standards that will allow for less power consumption during periods of low data activity. The intention was to reduce power consumption by 50% or more.




### **Open-Vision**

ORing's switches are intelligent switches. Different from other traditional redundant switches, ORing provides a set of Windows utility (Open-Vision) for user to manage and monitor all of industrial Ethernet switches on the industrial network.





Commander Topology View



### Specifications

ORing Switch Model	RGS-9244GP	RGS-9244GP-E
Physical Ports		
10/100/1000Base-T(X) with RJ45 Auto MDI/MDIX	;	24
100/1000Base-X with SFP port	4	
Technology		
Ethernet Standards	IEEE 802.3 for 10Base-T IEEE 802.3u for 100Base-TX IEEE 802.3ab for 1000Base-X IEEE 802.3x for 1000Base-X IEEE 802.3x for Flow control IEEE 802.3ad for LACP (Link Aggregation Control Protocol ) IEEE 802.1p for COS (Class of Service) IEEE 802.10 for VLAN Tagging IEEE 802.1v for NSTP (Rapid Spanning Tree Protocol) IEEE 802.1x for MSTP (Multiple Spanning Tree Protocol) IEEE 802.1x for Authentication IEEE 802.1AB for LLDP (Link Layer Discovery Protocol)	
MACTable	8k	
Priority Queues	8	
Processing	Store-and-Forward	
Switch Properties	Switching latency: 7 us Switching bandwidth: 56Gbps Max. Number of Available VLANs: 4095 VLAN ID Range : VID 1 to 4095 IGMP multicast groups: 256 for each VLAN Port rate limiting: User Define	
Jumbo frame	Up to 10K Bytes	

Security Features	Device Binding security feature Enable/disable ports, MAC based port security Port based network access control (802.1x) MAC-based authentication (802.1x) Guest VLAN VLAN (802.1Q) to segregate and secure network traffic Radius centralized password management SNMPv3 encrypted authentication and access security Https / SSH enhance network security Web and CLI authentication and authorization IP source guard		
Software Features	IEEE 802.1D Bridge, auto MAC address learning/aging and MAC address (static) Multiple Registration Protocol (MRP) MSTP (RSTP/STP compatible) TOS/Diffserv supported Quality of Service (802.1p) for real-time traffic VLAN (802.1Q) with VLAN tagging IGMP v2/v3 Snooping Application-based QoS management DOS/DDOS auto prevention Port configuration, status, statistics, monitoring, security DHCP Server/Client/Relay Modbus TCP SMTP Client NTP server		
Network Redundancy	O-Ring O-Chain MRP*NOTE MSTP (RSTP/STP compatible) Fast Recovery		
RS-232 Serial Console Port	RS-232 in DB-9 connector with console cable. 115200bps, 8	, N, 1	
LED indicators			
Power Indicator (PWR)	Green : Power indicator	Green LED x 3 : Power-1/2/3 indicator	
Ring Master Indicator (R.M.)	Green: Indicates that the system is operating in O-Ring Mast	er mode	
O-Ring Indicator (Ring)	Green: Indicates that the system operating in O-Ring mode Green Blinking: Indicates that the Ring is broken.		
Fault Indicator (Fault)	Amber : Indicate unexpected event occurred		
10/100/1000Base-T(X) RJ45 Port Indicator	Green for Link/Act indicator.  Dual color LED for speed indicator ~ Green for 1000Mbps / Amber for 100Mbps / Off-light for 10Mbps		
100/1000Base-X SFP Port Indicator	Green for port Link/Act.		
Fault contact			
Relay	None	Relay output to carry capacity of 1A	
Power			
Power Input	100 ~ 240VAC with power socket	100 ~ 240VAC with power socket and dual 24/48VDC (24 ~ 72VDC) at 6-pin terminal block	
Power consumption (Typ.)	30 watts max.	30 watts max. for DC power input 30.6 watts max. for AC power input	
Overload current protection	NOT Present	Present with terminal block	
Physical Characteristic			
Enclosure	19 inches rack mountable		
Dimension (W x D x H)	431 (W) x 342 (D) x 44 (H)mm (16.97 x 13.46 x 1.73 inch)		
Weight (g)	4210 g	4652 g	
Environmental			
Storage Temperature	-40 to 85°C (-40 to 185°F)		
Operating Temperature	-40 to 75°C (-40 to 167°F)		
Operating Humidity	5% to 95% Non-condensing		
Regulatory approvals			

<sup>\*</sup>NOTE: This function is available by request only

EMC	CE EMC (EN 55024, EN 55032), FCC Part 15 B	
EMI	EN 55032, CISPR32 EN 61000-3-2, EN 61000-3-3, FCC Part 15B class A	
EMS	EN 55024 (IEC/EN 61000-4-2 (ESD), EN 61000-4-3 (RS), EN 61000-4-4 (EFT), EN 61000-4-5 (Surge), EN 61000-4-6 (CS), EN 61000-4-8 (PFMF), EN 61000-4-11 (DIP))	
Shock	IEC 60068-2-27	
Free Fall	IEC 60068-2-31	
Vibration	IEC 60068-2-6	
Safety	EN60950-1	
MTBF	395,736 hrs	344,230 hrs
Warranty	5 years	

### **Ordering Information**

## RGS-9 AABCC - D

Code Definition	10/100/1000Base-T(X) Port Number	Additional Port Number	Additional Port Type	Model Type
Option	<b>- 24:</b> 24 ports	- <b>4:</b> 4 ports	<b>-GP:</b> 100 / 1000Base-X, SFP socket	<b>-E</b> : enhanced model with dual DC inputs and Relay output

	Model Name	Description
Available Model	RGS-9244GP_US	Industrial 28-port rack mount managed Gigabit Ethernet switch with 24x10/100/1000Base–T(X) and 4x1000Base–X, SFP socket, US power cord
	RGS-9244GP_UK	$Industrial\ 28-port\ rack\ mount\ managed\ Gigabit\ Ethernet\ switch\ with\ 24x10/100/1000Base-T(X)\ and\ 4x1000Base-X,\ SFP\ socket,\ UK\ power\ cord$
	RGS-9244GP_EU	Industrial 28-port rack mount managed Gigabit Ethernet switch with 24x10/100/1000Base–T(X) and 4x1000Base–X, SFP socket, EU power cord
	RGS-9244GP_JP	Industrial 28-port rack mount managed Gigabit Ethernet switch with $24x10/100/1000Base-T(X)$ and $4x1000Base-X$ , SFP socket, JP power cord
	RGS-9244GP-E_US	Industrial 28-port rack mount managed Gigabit Ethernet switch with 24x10/100/1000Base-T(X) and 4x1000Base-X, SFP socket, enhanced version, US power cord
	RGS-9244GP-E_UK	Industrial 28-port rack mount managed Gigabit Ethernet switch with 24x10/100/1000Base-T(X) and 4x1000Base-X, SFP socket, enhanced version, UK power cord
	RGS-9244GP-E_EU	Industrial 28-port rack mount managed Gigabit Ethernet switch with 24x10/100/1000Base-T(X) and 4x1000Base-X, SFP socket, enhanced version, EU power cord
	RGS-9244GP-E_JP	Industrial 28-port rack mount managed Gigabit Ethernet switch with 24x10/100/1000Base-T(X) and 4x1000Base-X, SFP socket, enhanced version, JP power cord
D 11 11 1		

### **Packing List**

- RGS-9244GP / -E x 1
- Rack-mount Kit x 1
- ORing Tool CD x 1
- Power Cable x 1
- Quick Installation Guide x 1
- Console Cable x 1

### **Optional Accessories** (Can be purchased separately)

- Open-Vision M500: Powerful Network Management Windows Utility Suit, 500 IP devices
- DR/SDR/DRP Series DIN-Rail power supply (Only for —E)
   SFP100 series : 100Mbps SFP optical transceiver
   SFP1G series : 1GMbps SFP optical transceiver

- DBU-01 : Data backup unit device