# TES-3080-M12-BP2



### $\rightarrow$ EN50155 8-port managed Ethernet switch with 8x10/100Base-T(X), M12 connector and 2xbypass included

#### **Features**

- Leading EN50155-compliant Ethernet switch for rolling stock application
- Fastest Redundant Ethernet Ring: **O-Ring** (recovery time < 10ms over 250 units of connection)
- **Open-Ring** supports the other vendor's ring technology in open architecture
- **O-RSTP** supports applications with complex topology
- STP/RSTP/MSTP supported
- Supports **PTP Client** (Precision Time Protocol) clock synchronization
- IGMP v2/v3 (IGMP snooping support) for filtering multicast traffic
- Port Trunking for easy of bandwidth management
- SNMP v1/v2c/v3 support for secured network management
- RMON for traffic monitoring
- Supports LLDP protocol
- Port lock to prevent access from unauthorized MAC address
- Event notification through Syslog, Email, SNMP trap, and Relay Output
- Windows utility (**Open-Vision**) supports centralized management and is configurable by Web-based interface, Telnet, and Console (CLI)
- M12 connectors to guarantee reliable operation against environmental disturbances
- Built-in 2 sets of bypass ports
- Wall mounting enabled













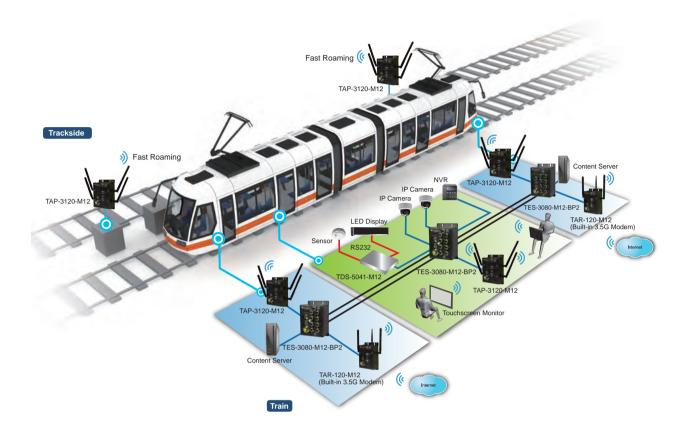




#### Introduction

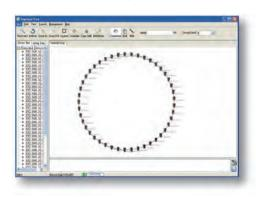
ORing's Transporter series managed Ethernet switches are designed for industrial applications such as rolling stock, vehicle, and railway. The TES-3080-M12-BP2, which is compliant with the EN50155 standard, is a managed Redundant Ring Ethernet switch with 8x10/100Base-T(X) ports (4 of these ports also double as 2 sets of bypass ports). With complete support of Ethernet Redundancy protocol, **O-Ring** (recovery time < 10ms over 250 units of connection), Open-Ring, O-RSTP and MSTP/RSTP/STP (IEEE 802.1s/w/D) can protect your mission-critical applications from network interruptions or temporary malfunctions with its fast recovery technology. It is specifically designed for the toughest industrial environments. TES-3080-M12-BP2 EN50155 Ethernet switch uses M12 connectors to ensure tight, robust connections, and guarantee reliable operation against environmental disturbances, such as vibration and shock. Another Open-Ring technology is also supported which can applied for other vendor's proprietary ring. TES-3080-M12-BP2 includes 2 sets of bypass ports that protect the network from failures and Network maintenance by ensuring network integrity during power loss. Each set of these bypass ports includes Network ports and Monitor ports. The Network ports are used for connection to main-network connections and provide protection mechanism, and the Monitor ports are used for down-linking local networking device. When the power is on, the operating mode of the Bypass ports is set to Normal, and the local networking device is connected with mainnetwork. When power failure occurs, the Bypass port(s) is/are swiftly set to bypass mode to isolate the main-network from the local networking device. TES-3080-M12-BP2 can be managed centralized and convenient by a powerful windows utility ~ Open-Vision. In addition, the wide operating temperature range from  $-40 \sim 70^{\circ}$ C can satisfy most of operating environment. Therefore, the switch is one of the most reliable choices for rolling stock and highly-managed Ethernet application.

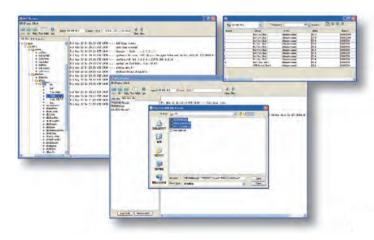
#### **Practical Operation**

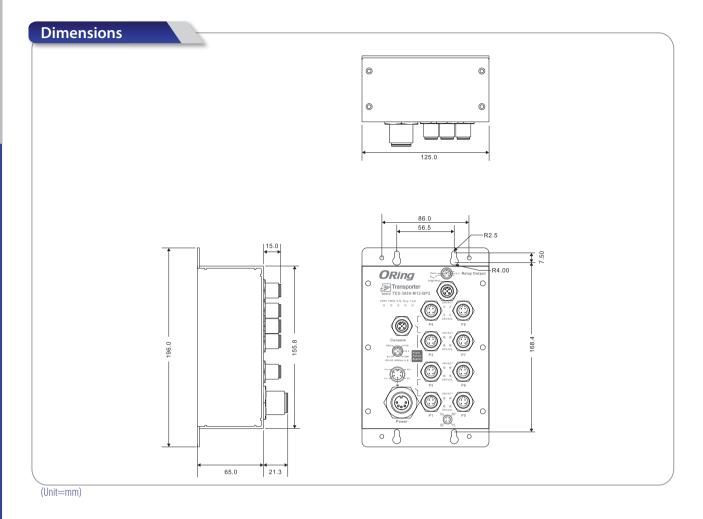


## **Open-Vision**

ORing's switches are intelligent switches. Being different from other traditional redundant switches, ORing's managed and lite-managed switches feature a set of Windows utility (Open-Vision) for the user to manage and monitor all of industrial Ethernet switches on the industrial network.







## Specifications

ORing Switch Model	TES-3080-M12-BP2	
Physical Ports		
10/100 Base-T(X) Ports in M12 Auto MDI/MDIX	8 x M12 connector (D-coding)	
RS-232 Serial Console Port	RS-232 in M12 connector (A-coding). Baud rate setting: 9600bps, 8, N, 1	
Technology		
Ethernet Standards	IEEE 802.3 for 10Base-T IEEE 802.3u for 100Base-TX IEEE 802.3x for Flow control IEEE 802.3ad for LACP (Link Aggregation Control Protocol) IEEE 802.1D for STP (Spanning Tree Protocol) IEEE 802.1p for COS (Class of Service) IEEE 802.1Q for VLAN Tagging IEEE 802.1w for RSTP (Rapid Spanning Tree Protocol) IEEE 802.1s for MSTP (Multiple Spanning Tree Protocol) IEEE 802.1x for Authentication IEEE 802.1AB for LLDP (Link Layer Discovery Protocol)	
MAC Table	8192 MAC addresses	
Priority Queues	4	
Processing	Store-and-Forward	
Switch Properties	Switching latency: 7 µs Switching bandwidth: 1.6Gbps Max. Number of Available VLANs: 4096 IGMP multicast groups: 1024 Port rate limiting: User Define	

Security Features	Enable/disable ports, MAC based port security Port based network access control (802.1x) VLAN (802.1Q ) to segregate and secure network traffic Supports Q-in-Q VLAN for performance & security to expand the VLAN space Radius centralized password management SNMP v1/v2c/v3 encrypted authentication and access security	
Software Features	STP/RSTP/MSTP (IEEE 802.1D/w/s) Redundant Ring (0-Ring) with recovery time less than 10ms over 250 units TOS/Diffserv supported Quality of Service (802.1p) for real-time traffic VLAN (802.1Q) with VLAN tagging and GVRP supported IGMP Snooping for multicast filtering Port configuration, status, statistics, monitoring, security SNTP for synchronizing of clocks over network Support <b>PTP Client</b> (Precision Time Protocol) clock synchronization DHCP Server / Client support Port Trunk support MVR (Multicast VLAN Registration) support	
Network Redundancy	O-Ring Open-Ring O-RSTP STP RSTP RSTP MSTP	
Warning / Monitoring System	Relay output for fault event alarming Syslog server / client to record and view events Include SMTP for event warning notification via email Event selection support	
LED Indicators		
Power Indicator	Green: Power LED x 2	
	Green: Indicates that the system is operating in O-Ring Master mode	
R.M. Indicator	Green: Indicates that the system is operating in O-Ring Master mode	
R.M. Indicator  O-Ring Indicator	Green: Indicates that the system is operating in O-Ring mode  Green: Indicates that the system is operating in O-Ring mode	
	, , , , , , , , , , , , , , , , , , , ,	
0-Ring Indicator	Green: Indicates that the system is operating in O-Ring mode	
O-Ring Indicator Fault Indicator	Green: Indicates that the system is operating in O-Ring mode  Amber: Indicates unexpected event occurred	
0-Ring Indicator Fault Indicator 10/100Base-T(X) M12 Port Indicator	Green: Indicates that the system is operating in O-Ring mode  Amber: Indicates unexpected event occurred	
0-Ring Indicator Fault Indicator 10/100Base-T(X) M12 Port Indicator Fault Contact Relay Power	Green: Indicates that the system is operating in O-Ring mode  Amber: Indicates unexpected event occurred  Green for port Link/Act. Amber for Duplex/Collision  Relay output to carry capacity of 3A at 24VDC on M12 connector (A-coding)	
0-Ring Indicator Fault Indicator 10/100Base-T(X) M12 Port Indicator Fault Contact Relay Power Redundant Input Power	Green: Indicates that the system is operating in O-Ring mode  Amber: Indicates unexpected event occurred  Green for port Link/Act. Amber for Duplex/Collision  Relay output to carry capacity of 3A at 24VDC on M12 connector (A-coding)  Dual 12~48VDC on 5-pin M23 connector	
0-Ring Indicator Fault Indicator 10/100Base-T(X) M12 Port Indicator Fault Contact Relay Power Redundant Input Power Power Consumption (Typ.)	Green: Indicates that the system is operating in O-Ring mode  Amber: Indicates unexpected event occurred  Green for port Link/Act. Amber for Duplex/Collision  Relay output to carry capacity of 3A at 24VDC on M12 connector (A-coding)  Dual 12~48VDC on 5-pin M23 connector  5 Watts	
O-Ring Indicator Fault Indicator 10/100Base-T(X) M12 Port Indicator Fault Contact Relay Power Redundant Input Power Power Consumption (Typ.) Overload Current Protection	Green: Indicates that the system is operating in O-Ring mode  Amber: Indicates unexpected event occurred  Green for port Link/Act. Amber for Duplex/Collision  Relay output to carry capacity of 3A at 24VDC on M12 connector (A-coding)  Dual 12~48VDC on 5-pin M23 connector  5 Watts  Present	
O-Ring Indicator Fault Indicator 10/100Base-T(X) M12 Port Indicator Fault Contact Relay Power Redundant Input Power Power Consumption (Typ.) Overload Current Protection Reverse Polarity Protection	Green: Indicates that the system is operating in O-Ring mode  Amber: Indicates unexpected event occurred  Green for port Link/Act. Amber for Duplex/Collision  Relay output to carry capacity of 3A at 24VDC on M12 connector (A-coding)  Dual 12~48VDC on 5-pin M23 connector  5 Watts	
O-Ring Indicator Fault Indicator 10/100Base-T(X) M12 Port Indicator Fault Contact Relay Power Redundant Input Power Power Consumption (Typ.) Overload Current Protection Reverse Polarity Protection Physical Characteristics	Green: Indicates that the system is operating in O-Ring mode  Amber: Indicates unexpected event occurred  Green for port Link/Act. Amber for Duplex/Collision  Relay output to carry capacity of 3A at 24VDC on M12 connector (A-coding)  Dual 12~48VDC on 5-pin M23 connector  5 Watts  Present  Present	
O-Ring Indicator Fault Indicator 10/100Base-T(X) M12 Port Indicator Fault Contact Relay Power Redundant Input Power Power Consumption (Typ.) Overload Current Protection Reverse Polarity Protection Physical Characteristics Enclosure	Green: Indicates that the system is operating in O-Ring mode  Amber: Indicates unexpected event occurred  Green for port Link/Act. Amber for Duplex/Collision  Relay output to carry capacity of 3A at 24VDC on M12 connector (A-coding)  Dual 12~48VDC on 5-pin M23 connector  5 Watts  Present  Present	
O-Ring Indicator  Fault Indicator  10/100Base-T(X) M12 Port Indicator  Fault Contact  Relay  Power  Redundant Input Power  Power Consumption (Typ.)  Overload Current Protection  Reverse Polarity Protection  Physical Characteristics  Enclosure  Dimensions (W x D x H)	Green: Indicates that the system is operating in O-Ring mode  Amber: Indicates unexpected event occurred  Green for port Link/Act. Amber for Duplex/Collision  Relay output to carry capacity of 3A at 24VDC on M12 connector (A-coding)  Dual 12~48VDC on 5-pin M23 connector  5 Watts  Present  Present  IP-40  125 (W) x 65 (D) x 196 (H)mm (4.92 x 2.56 x 7.72 inch)	
O-Ring Indicator Fault Indicator  10/100Base-T(X) M12 Port Indicator  Fault Contact Relay Power Redundant Input Power Power Consumption (Typ.) Overload Current Protection Reverse Polarity Protection Physical Characteristics Enclosure Dimensions (W x D x H) Weight (g)	Green: Indicates that the system is operating in O-Ring mode  Amber: Indicates unexpected event occurred  Green for port Link/Act. Amber for Duplex/Collision  Relay output to carry capacity of 3A at 24VDC on M12 connector (A-coding)  Dual 12~48VDC on 5-pin M23 connector  5 Watts  Present  Present	
O-Ring Indicator Fault Indicator 10/100Base-T(X) M12 Port Indicator Fault Contact Relay Power Redundant Input Power Power Consumption (Typ.) Overload Current Protection Reverse Polarity Protection Physical Characteristics Enclosure Dimensions (W x D x H) Weight (g) Environmental	Green: Indicates that the system is operating in O-Ring mode  Amber: Indicates unexpected event occurred  Green for port Link/Act. Amber for Duplex/Collision  Relay output to carry capacity of 3A at 24VDC on M12 connector (A-coding)  Dual 12~48VDC on 5-pin M23 connector  5 Watts  Present  Present  IP-40  125 (W) x 65 (D) x 196 (H)mm (4.92 x 2.56 x 7.72 inch)  896 g	
O-Ring Indicator Fault Indicator  10/100Base-T(X) M12 Port Indicator  Fault Contact Relay Power Redundant Input Power Power Consumption (Typ.) Overload Current Protection Reverse Polarity Protection Physical Characteristics Enclosure Dimensions (W x D x H) Weight (g) Environmental Storage Temperature	Green: Indicates that the system is operating in O-Ring mode  Amber: Indicates unexpected event occurred  Green for port Link/Act. Amber for Duplex/Collision  Relay output to carry capacity of 3A at 24VDC on M12 connector (A-coding)  Dual 12~48VDC on 5-pin M23 connector  5 Watts  Present  Present  IP-40  125 (W) x 65 (D) x 196 (H)mm (4.92 x 2.56 x 7.72 inch)  896 g  -40 to 85°C (-40 to 185°F)	
O-Ring Indicator Fault Indicator 10/100Base-T(X) M12 Port Indicator Fault Contact Relay Power Redundant Input Power Power Consumption (Typ.) Overload Current Protection Reverse Polarity Protection Physical Characteristics Enclosure Dimensions (W x D x H) Weight (g) Environmental	Green: Indicates that the system is operating in O-Ring mode  Amber: Indicates unexpected event occurred  Green for port Link/Act. Amber for Duplex/Collision  Relay output to carry capacity of 3A at 24VDC on M12 connector (A-coding)  Dual 12~48VDC on 5-pin M23 connector  5 Watts  Present  Present  IP-40  125 (W) x 65 (D) x 196 (H)mm (4.92 x 2.56 x 7.72 inch)  896 g	

Regulatory Approvals		
EMI	FCC Part 15, CISPR (EN55022) class A, EN50155 (EN50121-3-2, EN55011, EN50121-4)	
EMS	EN61000-4-2 (ESD), EN61000-4-3 (RS), EN61000-4-4 (EFT), EN61000-4-5 (Surge), EN61000-4-6 (CS), EN61000-4-8, EN61000-4-11	
Shock	IEC60068-2-27, EN61373	
Free Fall	IEC60068-2-32	
Vibration	IEC60068-2-6, EN61373	
Safety	EN60950-1	
MTBF (Hours) (MIL-HDBK-217F2, GB, GC, 25°C)	75,574	
Warranty	5 years	

# Ordering Information

TES-3 AAB-M12-BP2

Code Definition	10/100Base-T(X) Port Number	Additional Port Number
Option	- <b>08:</b> 8 ports	- <b>0:</b> 0 port

Available	Model Name	Description
Model	TES-3080-M12-BP2	EN50155 8-port managed Ethernet switch with 8x10/100Base-T(X), M12 connector and 2xbypass included
Packing List  TES-3080-M12-BP2  ORing Tool CD  Quick Installation Guide		Optional Accessories  Open-Vision M500: Powerful Network Management Windows utility Suit, 500 IP devices  DR-45 series: 45 Watts DIN-Rail power supply  DR-75 series: 75 Watts DIN-Rail power supply  DR-120 series: 120 Watts DIN-Rail power supply  SDR-240-48, 240W DIN-Rail power supply  SDR-480-48, 480W DIN-Rail power supply  M12C: M12 cable accessories